## 2.2.4 Pulsar Multichannel and Triggered USB Interfaces

### Convert your laptop or desktop PC into a multichannel power/energy meter

- From sensor to interface to PC
- 1,2 and 4 channel models
- Plug and play with most Ophir sensors
- Record every energy pulse at up to 25kHz
- Measure missing pulses & trigger output with external trigger
- Log power and energy, average, statistics, histograms and more with included StarLab application
- LabVIEW VIs and COM Object Interface included



### **Smart Sensor to Pulsar to PC**

Ophir's 1-4 channel Pulsar interface turns your PC or laptop into a full fledged Ophir multi-channel laser power/energy meter. Just install the software, plug the sensor into the Pulsar and the USB cable from the Pulsar to the PC USB port. With the Pulsar series, you can connect up to 4 sensors to each module, monitor each pulse at up to 25kHz and utilize external trigger.



LabVIEW



Pulsar-4 operating with StarLab software

#### Specifications

Power Measurement							
Power log period	5s to 500hr.						
Energy Measurement							
Max real time data logging to PC	25,000Hz <sup>(a)</sup>						
Trigger input and output	BNC trigger input to enable measurement of missing pulses or to select specific pulses. Can also be configured to give trigger output						
Timing	Supports time stamp for each pulse - resolution 1µs						
General							
Number of sensors supported	4/2/1 sensors per unit. Can combine several units with software for display of up to 8 sensors on one PC						
Compatible sensors	Supports all standard Ophir pyroelectric, thermal and photodiode sensors (b)						
Power supply	12V wall cube power supply plugs into jack on rear. The power supply can be ordered from your local distributor.						
Dimensions	189 x 103 x 33mm						
Notes:	(a) Limited by the maximum repetition rate of the sensor.						
	(b) Not including RP, PD300-CIE and BC20 sensors						

### **Ordering Information**

Item	Description  Module to operate up to 4 Ophir sensors from your PC USB port. Comes with software. Max repetition rate for every pulse 25kHz. Has external trigger capability. Powered from wall cube power supply (can be ordered from your local distributor)				
Pulsar-4					
Pulsar-2	Same as above but for 2 channels only	7Z01202			
Pulsar-1	Same as above but for 1 channel only	7Z01203			
Pulsar USB Cable	USB-A to B cable (1 unit supplied with Pulsar)	7E01202			
N Polarity Power Supply/Charger	Power Supply/Charger AC/DC 12V 2A N-2.1x5.5 (1 unit supplied with Pulsar)	7E05029			
USB Interface (USBI) legacy	Legacy smart sensor to USB interface with similar performance to Juno but larger size (155 x 90 x 34mm). Has analog output.  See pages 116 & 117 for more information.  See full USBI product page in the Ophir website.	7Z01200			



## 2.2 PC Interfaces

## 2.2.1 PC Connectivity Options for Power/Energy Measurement



# 2.2.6 Summary of Computer Options for Ophir Meters and Interfaces

### **Communications**

With Ophir RS232, USB, Bluetooth and GPIB communication options you can transfer data from the sensor to the PC in real time or offline. You can also control your Ophir power meter from the PC.

- USB on Nova II, Vega, StarBright (optional on StarLite) power meters and Juno, Pulsar and USBI PC interfaces
- Bluetooth wireless on Quasar interface
- RS232 on Laserstar, Nova II, Vega and StarBright optional on Nova
- GPIB optional on Laserstar
- Ethernet on EA-1 interface

Model	StarBright	Nova II / Vega	StarLite	Laserstar	Nova	Juno	Pulsar-1, 2 or 4	EA-1	Quasar Bluetooth
Communication	USB / RS232	USB / RS232	USB (c)	RS232 / GPIB	RS232	USB	USB	Ethernet	Bluetooth
method									
Power Measurement									
Power log period	1s to 1000hr.		N.A	12s to 600hr.	5s to 24hr.	5s to 500hr.	5s to 500hr.	5s to 500hr.	5s to 500hr.
Max points stored onboard	unlimited	Nova II 5400 Vega 27000	N.A	5400	300	N.A	N.A	N.A	N.A
Max points direct on PC	unlimited	unlimited	N.A	unlimited	unlimited	unlimited	unlimited	unlimited	unlimited
Analog output	1V, 2V, 5V, 10V F.S.	1V, 2V, 5V, 10V F.S.	1V F.S.	1V F.S.	1V F.S.	N.A	N.A	N.A	N.A
<b>Energy Measurement</b>									
Max real time data logging to PC	5000Hz USB 30Hz RS232	>2000Hz USB <sup>(a)</sup> >30Hz RS232	20Hz <sup>(c)</sup>	>30Hz RS232 >1500Hz GPIB <sup>(a)</sup>	>10Hz	10,000Hz <sup>(a)</sup>	25,000Hz <sup>(a)</sup>	>25,000Hz <sup>(a)</sup>	500Hz
Max onboard data logging rate	5000Hz	4000Hz <sup>(a)</sup>	N.A	>1500Hz <sup>(a)</sup>	>10Hz	N.A	N.A	N.A	N.A
Data transfer rate of a data file from instrument to PC	~500 points/s	~500 points/s	N.A	~500 points/s	~50 points/s	N.A	N.A	N.A	N.A
Max points stored onboard	unlimited	Nova II 59,400 Vega 250,000	N.A	59,400	1000	N.A	N.A	N.A	N.A
Trigger input and output	N.A	N.A	N.A	N.A	N.A	N.A	BNC trigger input to enable measurement of missing pulses. Can also be configured to give trigger output		N.A
Timing - time stamp for each pulse	resolution 1µs	N.A	N.A	N.A	N.A	resolution 10µs	resolution 1µs	resolution 1µs	resolution 10ms
General			(c)						
Automation interface LabVIEW VIs	,	yes	yes (c)	no	no	yes	yes	yes	no
Maximum baud rate	yes 115200	yes 38400	yes <sup>(c)</sup> N.A	yes 38400	yes 19200 <sup>(b)</sup>	yes N.A.	yes N.A.	no N.A.	no N.A.
PC file format	113200	30400	N.A	Text files, sprea			IV.A.	IV.A.	N.A.
Number of sensors supported	One sensor per unit. Can combine several units with software for display of up to 8 sensors on one PC	One sensor per unit. Can combine several units with software for display of up to 8 sensors on one PC	One sensor per unit. Can combine several units with software for display of up to 8 sensors on one PC	One sensor per unit for single channel mode. Two sensors per unit for dual channel mode.	One sensor per unit.		4/2/1 sensors per unit. Can combine several units with software for display of up to 8 sensors on one PC	One sensor per unit. Can combine several units with software for display of up to 8 sensors on one PC	One sensor per unit. Can combine several units with software for display of up to 7 Quasars on one PC
			Supports me	ost Ophir pyroele	ctric, thermal a	nd photodion	de sensors		
Compatible sensors		Powered	Powered	Powered	Powered	Powered from USB	12V wall cube	12V wall	Powered
Compatible sensors Power supply	Powered from internal rechargeable battery power supply	from internal rechargeable	from internal rechargeable battery power supply	from internal rechargeable battery power supply	from internal rechargeable battery power supply	HOIH OSD	plugs into jack on rear	cube plugs into jack or PoE	from internal rechargeable battery power supply



(c) StarLite must be USB enabled in order to work with StarLab. If your StarLite has not been USB enabled, please contact your Ophir distributor in order to obtain a USB

(b) For pyroelectric sensors, maximum guaranteed baud rate is 9600.

## 2.3 Software Solutions

### 2.3.1 StarLab

### StarLab turns your PC into a laser power/energy multi-channel station

### **Extensive Graphic Display of Data**

- Line Plot, Histogram, Bar chart, Simulated Analog Needle
- Multiple data sets on one graph or separate graphs on the same screen

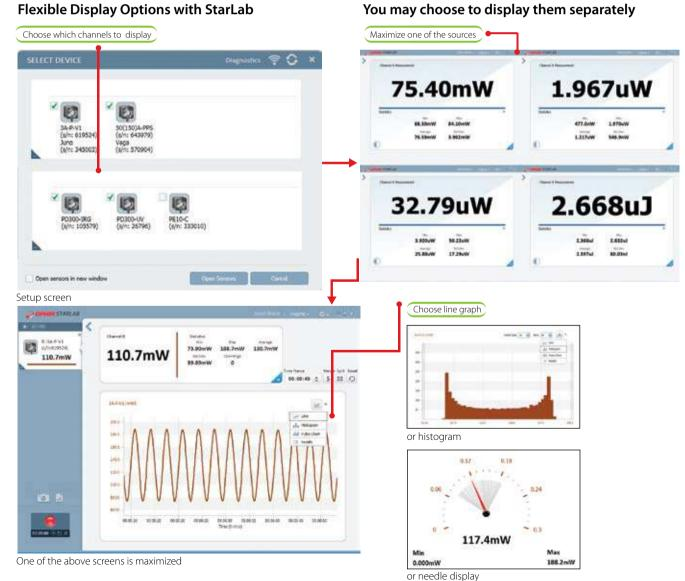
### **Advanced Measurement Processing**

- Power/Energy Density, Scale Factor, Normalize against a reference
- Multi-channel comparisons
- User defined mathematical equations: channels A/B, (A-B)/C etc.
- Position & size measurement with BeamTrack sensors

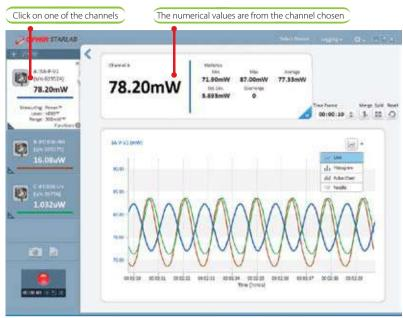
#### **Data Logging for Future Review**

- Can be displayed graphically or saved in text format
- Easily exported to an Excel spreadsheet

Fully supports StarBright, StarLite, Vega, Nova-II, Pulsar, Juno, Quasar, EA-1 and USBI devices with all standard Ophir sensors

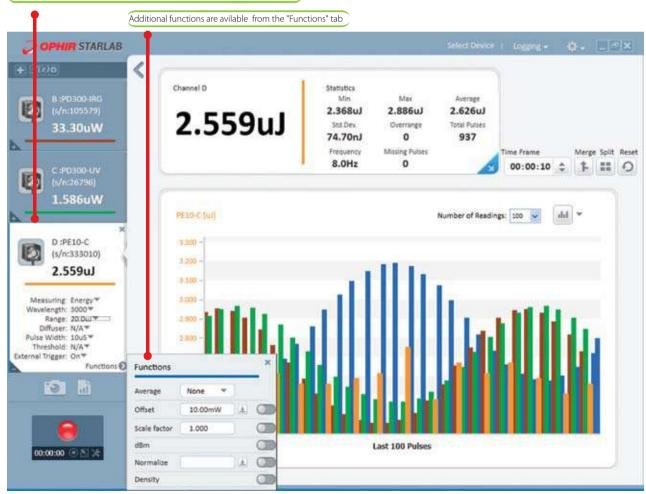


#### Multiple Sensors displayed together



Here multi line graph display has been chosen

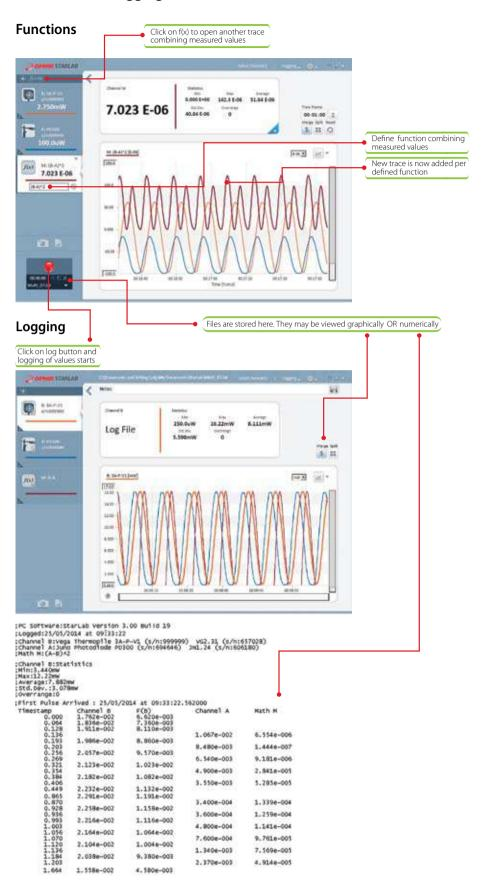
Settings and functions may be opened to adjust then minimized as needed



Here multi line histogram display has been chosen

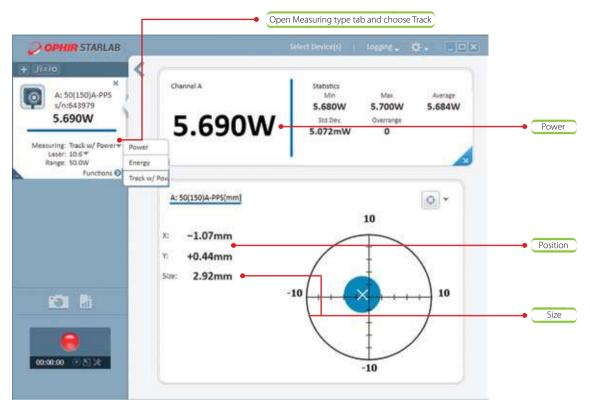


### **Functions and Logging**





### BeamTrack Power/Position/Size Screens



Power / Position / Size screen

